

Laser scattering particle size distribution analyzer

LA-350









Compact, Powerful Particle Size Analyzer

HORIBA's LA-350 Laser Diffraction Particle Size Distribution Analyzer is the ideal combination of performance, price, and packaging. Based on the advanced optical design of previous LA-series analyzers, the LA-350 strikes a harmonious balance between high-functionality, easy operation, low maintenance, and cost-effectiveness. The optimized design allows for a compact optical bench, resulting in an efficient use of bench space, while preserving the accuracy, precision and resolution that HORIBA's analyzers are famous for.



Powerful, convenient, and outstanding performance to meet your needs.

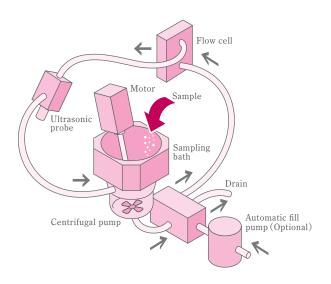


Small and powerful

The combination optical bench and circulation pump in one system is one of HORIBA's most popular designs. Now this design has a much smaller footprint which allows you to move the analyzer from place to place. This is especially valuable for quality control situations when the locations of sampling and analysis need to be separated to avoid contamination. Also, because it requires less space, it is possible to place the instrument where it is needed.

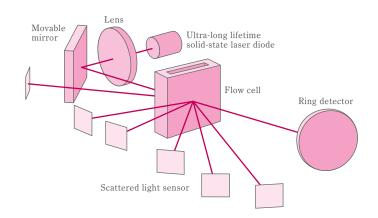
A powerful & versatile circulation system

The optical bench and circulation pump are combined into a single compact system. The compact size and low weight make this a convenient analyzer for today's crowded laboratories. It also makes it possible to transport easily to different locations within a facility or ship to remote locations for on-site testing where it is not practical to dedicate an analyzer.



A stable & reliable optical system

HORIBA's optical design ensures accuracy and stable measurement even in this small footprint. It features automatic alignment along with each blank. This prevents human error in the set up which allows even a novice user to obtain accurate measurements. The laser diode light source provides stable performance throughout the long lifetime of the analyzer. The dectectors, lens, and mirrors, which are the most sensitive components, are protected by placing them in the interior of the instrument. The design has been rigorously tested for durability and robustness.



Convenient to use

The software is simple to use. A single click selects the conditions and a second one makes the measurements. The system guides the user through the measurement, enabling stress free analysis without any advanced knowledge of the software. Additionally, there are flexible support features included in the standard software for those users who want to change the conditions and compare results with previous measurements.

$1\rightarrow 2\rightarrow 3$ step operation



Stress-free maintenance from an intelligent design

 The flow cell can be removed and replaced without any tools



The flow cell cleaning is one of the most essential maintenance routine. Therefore it should be easily handled by anyone who operates the analyzer. The system is designed to keep enough space in the cell chamber for easy operations.

Flow cell unit



The whole flow cell unit can be removed and replaced easily.

Small volume sampling or collecting samples

Fraction cell unit



The Fraction cell optional accessory enables measurement of very limited sample amounts and collecting them after the measurement. The stir bar inside of the cell prevents the particle segregation and sedimentation.

Optical alignment

Instant automatic alignment function with blanking and sample measurement ensures reproducible measurements and reliable performances.



Outstanding performance

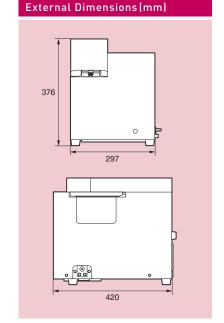
Simple operation with exquisite performance!

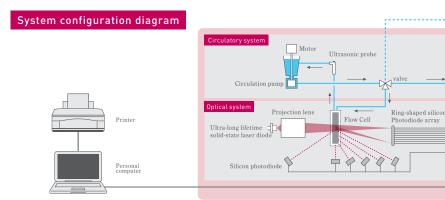
The Partica mini covers a wide range of sizes: 0.1 to 1000 microns.

The analysis guarantees that your production quality and development process will be accurate.

- Measurement accuracy support: ±1.4% guaranteed data accuracy with specified NIST traceable standard materials.
- ISO13320 compliant supporting criteria incorporated by HORIBA factory inspection procedure for each system.

Specifications		
Measurement principle	Laser Diffraction and Mie Light Scattering Theory	
Analysis materials	Powders, slurries, emulsions etc.	
Measurement output	Particle diameters and size distribution, size related theoretical calculated values	
Size measurement range	$0.1\text{-}1000\mu\mathrm{m}$	
Analysis time	Typical measurement takes about 10 seconds from "Measure" to display the result.	
Measurement method	Wet method: liquid dispersed particles with the flow sampling system	
Required sample amount	10mg ⁻ 5g (depending on the sample size, distribution and materials)	
Wet flow system liquid volume	approximately 130-230mL	
Organic solvent compatibility	Available in solvent resistant flow sampling version or fraction cell system (Optional)	
Measurement performance guarantee	HORIBA selected standard material use conditional support.	
Operation	USB data communication with PC.	
Data Processing/Results Display	Desktop or laptop PC/LCD; Printer	
Operation conditions	15°C∼35°C, 85% RH or less (Non-condensing)	
Power	AC100/120/230V 50/60Hz, 150VA	
Dimensions	W297mm×D420mm×H376mm (excluding the computer)	
Mass	approximately 23kg	
Light source: Laser diode 5mW, λ=650nm Optics Analyzer Classification: Class 1A laser product Detectors: 64 ring detectors×1 Silicon photo detectors×6		
Ultrasonic: Ultrasonic probe inside of the flow system, 7 step power adjustment Circulation pumping system: Centrifugal pump, 15 steps of speed control Drain: Solenoid valve Flow cell material: Bolosilicate glass		
Optional accessories	Fraction cell, Auto fill pump, Solvent resistant circulation system	







Automatic fill pump (Optional)

LA-350

CPU



The HORIBA Group adopts IMS (Integrated Management System) which integrates Quality Management System ISO9001, Environmental Management System ISO14001, and Occupational Health and Safety Management System OHSAS18001. We have now integrated Business Continuity Management System ISO22301 in order to provide our products and services in a stable manner, even in emergencies.



Please read the operation manual before using this product to assure safe and proper handling of the product.

- ●The specifications, appearance or other aspects of products in this catalog are subject to change without notice.
- •Please contact us with enquiries concerning further details on the products in this catalog.
- ●The color of the actual products may differ from the color pictured in this catalog due to printing limitations.
- •It is strictly forbidden to copy the content of this catalog in part or in full.
- •The screen displays shown on products in this catalog have been inserted into the photographs through compositing.
- •All brand names, product names and service names in this catalog are trademarks or registered trademarks of their respective companies.

http://www.horiba.com e-mail: info@horiba.co.jp

HORIBA, Ltd.	Japan
Head Office	
2 Miyanohigashi, Kisshoin, Minami-ku, Kyoto, Japan	
Phone: 81 (75) 313-8123	

HORIBA (China) Trading Co., Lt	d. China
Head Office	

Unit D, 1F, Building A, Synnex International Park, 1068 West Tianshan Road, Shanghai, 200335, China Phone: 86 (21) 6289-6060 Fax: 86 (21) 6289-5553

Beijing Branch 12F, Metropolis Tower, No.2, Haidian Dong 3 Street, Beijing,

Phone: 86 (10) 8567-9966 Fax: 86 (10) 8567-9066

Guangzhou Branch Room 1611 / 1612. Goldlion Digital Network Center.

138 Tiyu Road East, Guangzhou, 510620, China Phone: 86 (20) 3878-1883 Fax: 86 (20) 3878-1810

Singapore HORIBA Instruments (Singapore) Pte Ltd.

3 Changi Business Park Vista #01-01, Akzonobel House, Singapore 486051 Phone: 65 (6) 745-8300 Fax: 65 (6) 745-8155

HORIBA Vietnam Co., Ltd. Vietnam

Unit 6. 10 Floor, CMC Tower, Duy Tan Street, Dich Vong Hau Ward, Cau Giay District, Hanoi, Vietnam Phone: 84 (4) 3795-8552 Fax: 84 (4) 3795-8553

HORIBA Korea Ltd.

10, Dogok-Ro, 6-Gil, Gangnam-Gu, Seoul-Si, 06259, Korea Phone: 82 (2) 753-7911 Fax: 82 (2) 756-4972

HORIBA India Private Limited Head Office

246. Okhla Industrial Estate. Phase 3 New Delhi-110020. India Phone: 91 (11) 4646-5000 Fax: 91 (11) 4646-5020 Bangalore Office

No.55, 12th Main, Behind BDA Complex, 6th sector, HSR Layout, Bangalore South, Bangalore-560102, India Phone: 91 (80) 4127-3637

HORIBA (Thailand) Ltd. Head Office 393, 395, 397, 399, 401, 403 Latya Road, Somdetchaopraya,

Phone: 66 (0) 2-861-5995 ext.123 Fax: 66 (0) 2-861-5200 850 / 7 Soi Lat Krabang 30 / 5, Lat Krabang Road, Lat Krabang,

Bangkok 10520, Thailand Phone: 66 (0) 2-734-4434 Fax: 66 (0) 2-734-4438

Klongsan, Bangkok, 10600, Thailand

PT HORIBA Indonesia Indonesia

Jl. Jalur Sutera Blok 20A, No.16-17, Kel. Kunciran, Kec. Pinang Tangerang-15144, Indonesia Phone: 62 (21) 3044-8525 Fax: 62 (21) 3044-8521

Head Office

HORIBA Instruments Inc.

9755 Research Drive, Irvine, CA 92618, U.S.A. Phone: 1 (949) 250-4811 Fax: 1 (949) 250-0924

Edison Office 3880 Park Avenue, Edison, NJ 08820, U.S.A Phone: 1 (732) 494-8660 Fax: 1 (732) 549-5125

HORIBA Instruments Brasil, Ltda. Brazil

Rua:Presbitero Plinio Alves de Souza, 645, Loteamento Polo Multivias Barirro Medeiros-Jundiai Sao Paulo-CEP 13.212-181 Brazil

Phone: 55 (11) 2923-5400 Fax: 55 (11) 2923-5490

HORIBA Jobin Yvon SAS 16-18, rue du Canal, 91165, Longjumeau Cedex, France Phone: 33 (1) 69-74-72-00 Fax: 33 (1) 69-09-07-21

HORIBA Jobin Yvon GmbH Germany

Neuhofstrasse 9, D_64625, Bensheim, Germany Phone: 49 (89) 62-51-84-750 Fax: 49 (89) 62-51-84-7520

HORIBA ITALIA Sri Italy Via Luca Gaurico 209-00143, Roma, Italy

Phone: 39 (6) 51-59-22-1 Fax: 39 (6) 51-96-43-34 HORIBA UK Ltd.

2 Dalston Gardens, Stanmore, Middx HA7 1BQ, Great Britain, UK Phone: 44 (208) 204-8142 Fax: 44 (208) 204-6142

Bulletin: HRE-3684B

Printed in Japan 1605SK53

USA

France

UK